

THE





## PNC MENON THE SOBHA GROUP

13th Floor, Sobha Sapphire, Business Bay, PO Box 125250, Dubai, UAE.

To the connoisseur of fine living.

The mission of my life has been to create beautiful experiences.


From designing palaces to royal homes, I sought to leave my mark through a marriage of thoughtful design, detailed aesthetics and flawless quality.

Founding the Sobha Group gave wings to my aspirations of growing one of the world's premier real estate brands. And yet my dream project eluded me. Until now. It is with deep satisfaction that I present to you:


The S.

This tower presents the best of the Sobha Group, and my own passion for giving our customers nothing but the absolute finest. Every last detail has been meticulously finished to satisfy my desire for both finesse and form. It all comes together to create living spaces that have all that you might wish for, and beyond.

PNC Menon - Chairman

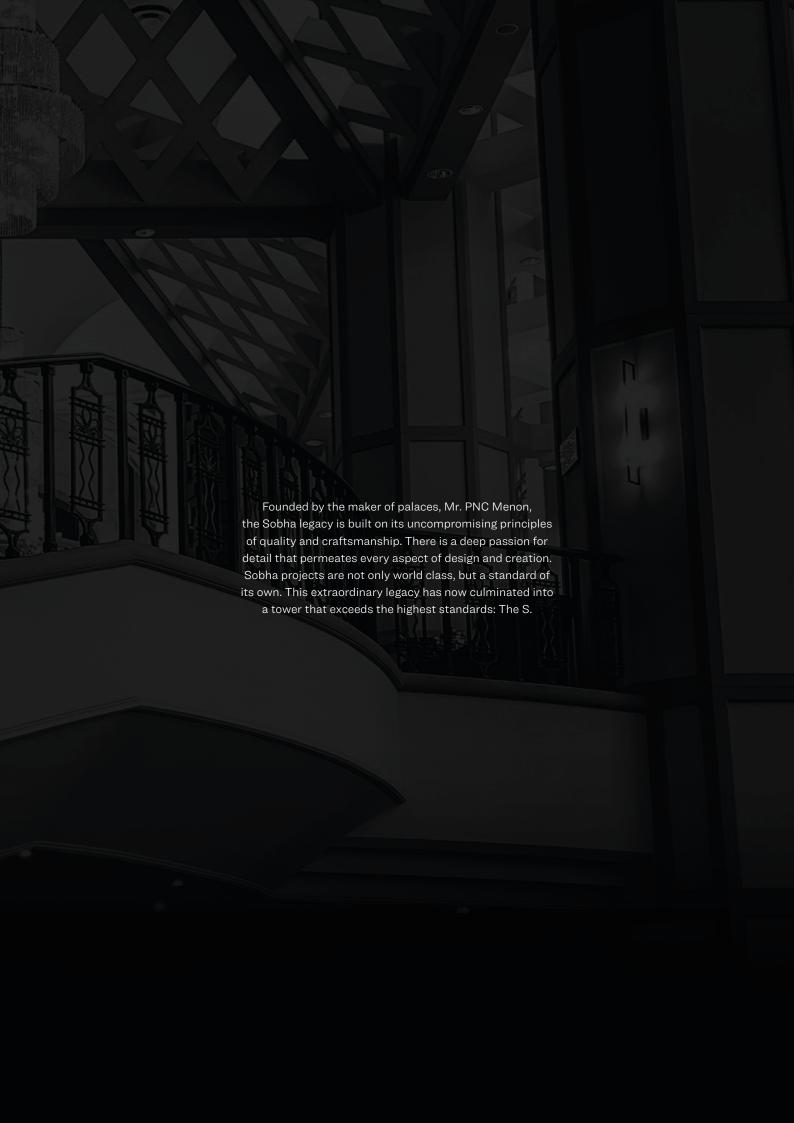


# "PERFECTION IS NOT A DREAM, BUT a reality THAT I STRIVE TOWARDS IN MY WORK."









# SIGNATURE RESIDENCES ARE SO UNIQUE,

it took 50 years to create them.

For over five decades, Mr. PNC Menon has crafted living spaces for royalty, and magnificent palaces. The palace maker has now turned his inimitable sensibilities to craft his first signature residential project. Conceived and shaped under his watchful eye, every facet of this tower bears his signature style and sophistication. Welcome to a new way of living, that is the hallmark of Signature Residences.





### SHEIKH ZAYED ROAD IS THE POWER CORRIDOR OF DUBAI.

No wonder you'll feel at home here.

The city's most prized real estate adorns Sheikh Zayed Road, the power corridor of Dubai. Naturally, you belong here. Being so central also has its visual perks, with every apartment at The S oriented to offer stunning views whichever way you look.

### A VANTAGE POINT

unlike any other.

DUBAI MARINA

2

MINUTES

 $EMIRATES\\GOLF~COURSE$ 

5

MINUTES

BURJAL ARAB

8

MINUTES

PALM JUMEIRAH

5

MINUTES

 $\begin{array}{c} MEDIA \\ CITY \end{array}$ 

6

MINUTES

 $\frac{INTERNET}{CITY}$ 

2

MINUTES

KNOWLEDGE VILLAGE

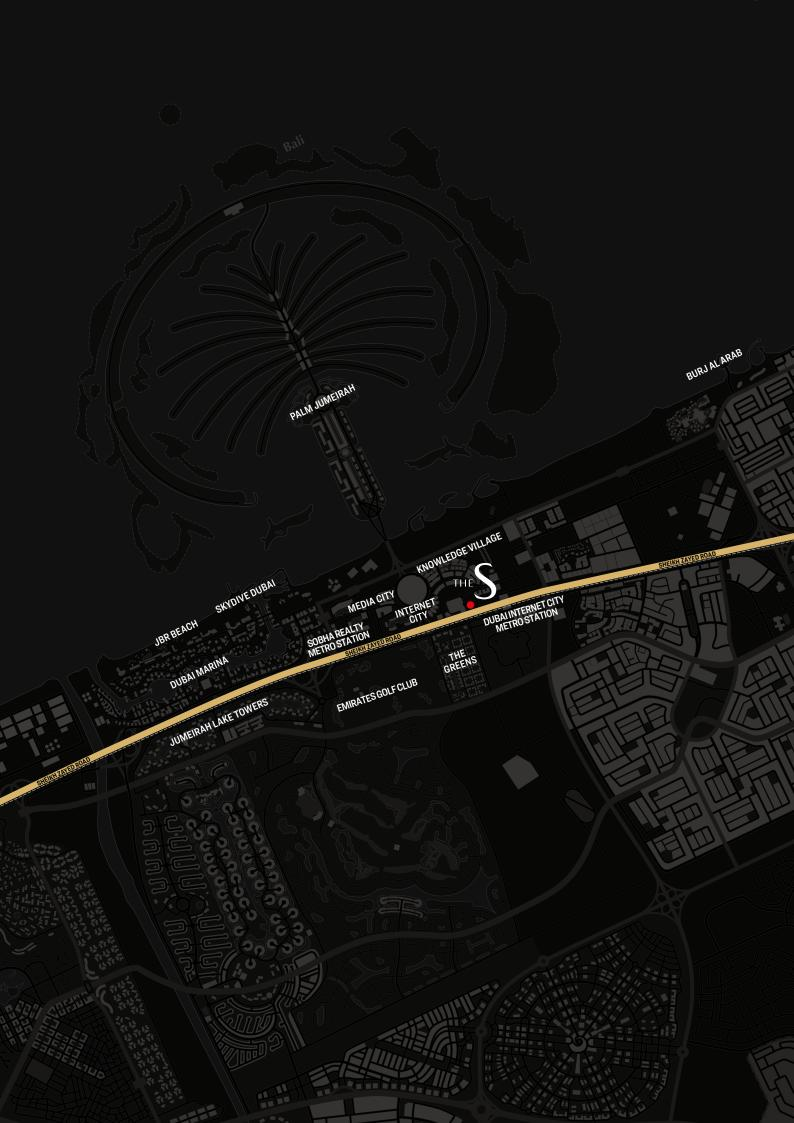
3

MINUTES


 $MALL\ OF$  EMIRATES

10

MINUTES







### STUNNING VIEWS

Wherever you look

Wherever your eyes wander, they'll rest on glorious sights. The tower has been oriented to allow gorgeous views from all sides. Sweeping sights of the sea can be viewed from the north side, while green vistas of the golf course greet from the south.

### THE S IN NUMBERS

### Facts that tell a story

A 60 storey magnificient high-rise with 41 stories of superlative residences.

Located at the crossroads of the Palm Jumeirah, Sheikh Zayed Road and Dubai Internet City.

6 levels of enclosed podium parking to house your supercars.

24/7 concierge & security service for complete safety and convenience.

 $Land scaped\ outdoor\ areas\ to\ greet\ you.$ 








### MAKE A STATEMENT

In the rarefied space of The S.

The S makes a grand statement from the moment you step in. It starts at the lobby itself. Step inside and let the towering entrance enthral you.

- Double-height entrance lobby that lets the world know you've arrived.
- Dedicated storage facility for home deliveries.
- Floor to ceiling marble-finish tile cladding with metal accents.



# INIMITABLY S

Signature Features





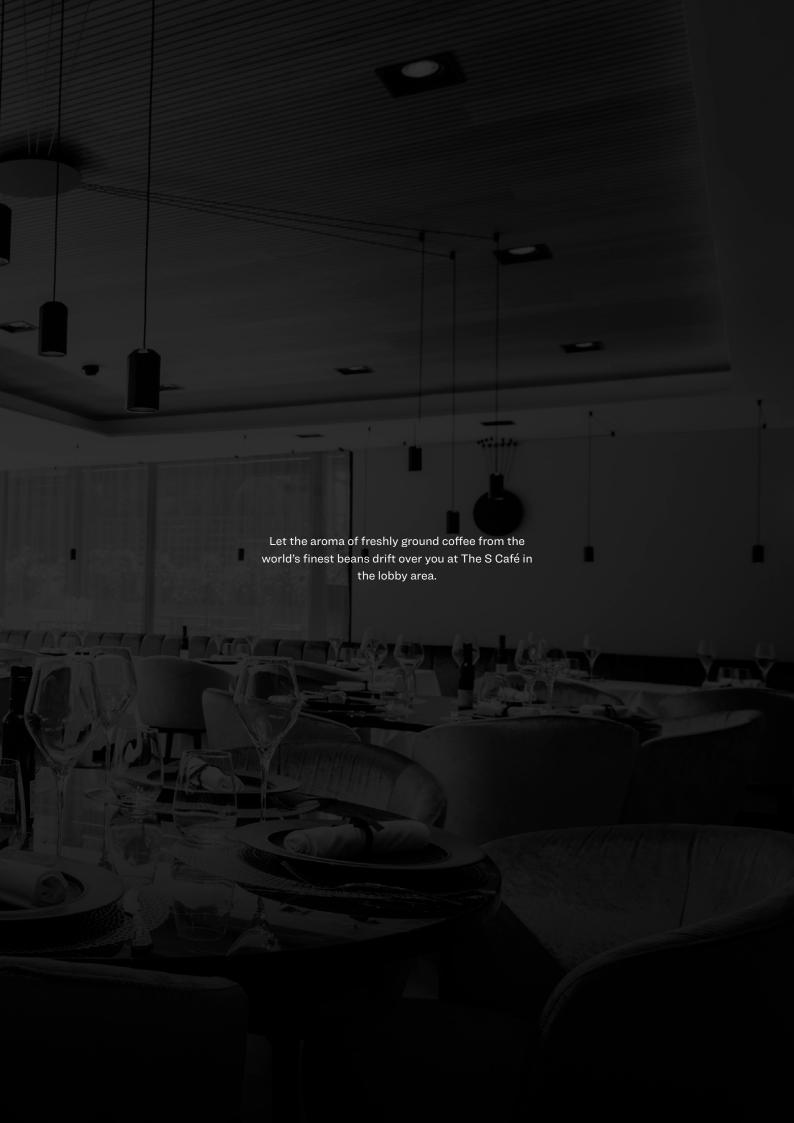










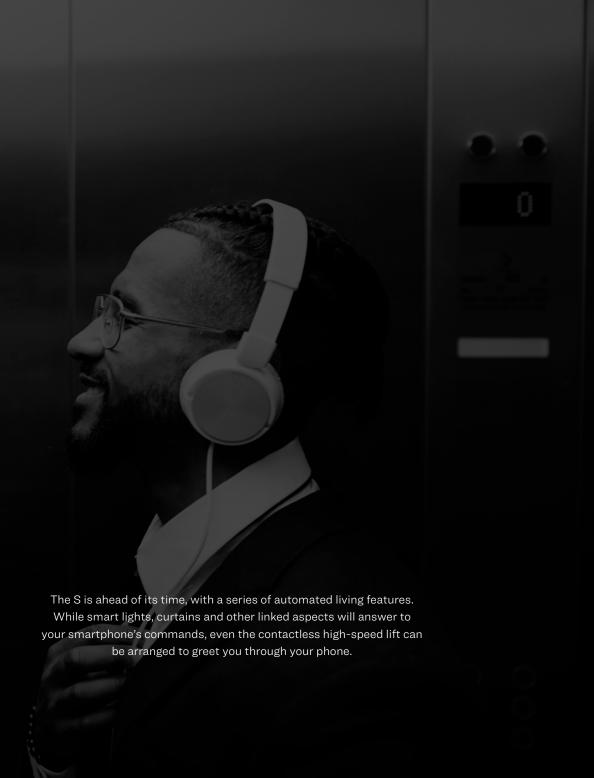







### A HIGH-RISE WITH ITS OWN UNIQUE SIGNATURE.

And state of the art contactless lifts.









### INIMITABLY S

Signature Living Experience





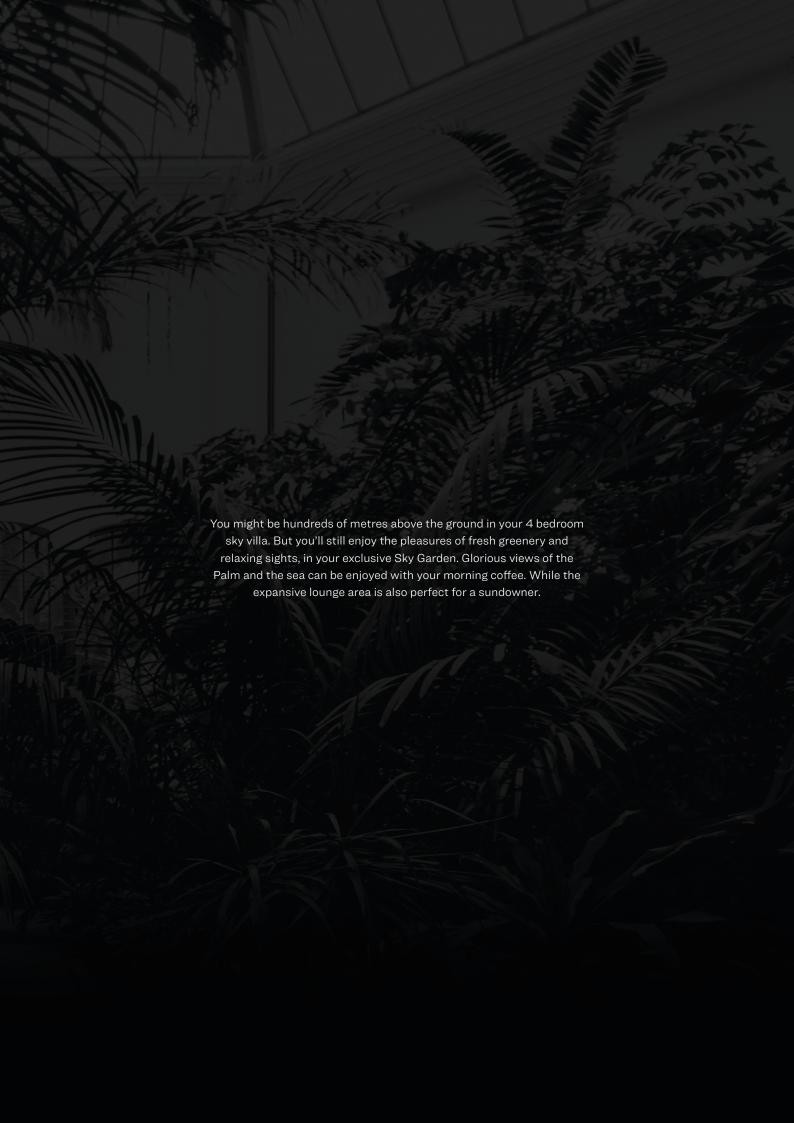


The main entrance door of your sky villa is a staggering 2.6m high door. As you enter the palatial living space the 54mm thick Oak door greets you like royalty. Large format marble porcelain tiles. Fresh air units with high-efficiency filters & UV filteration for improved air quality. Clear height of 3m give the living room a sense of opulence.



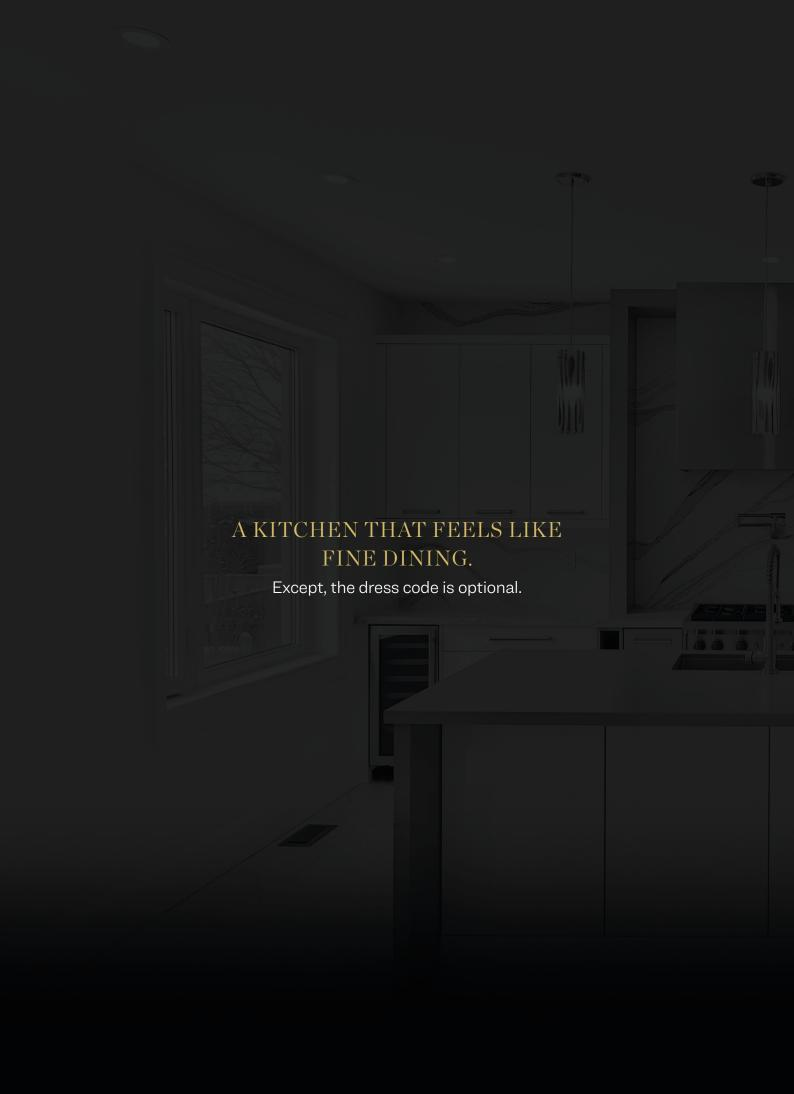


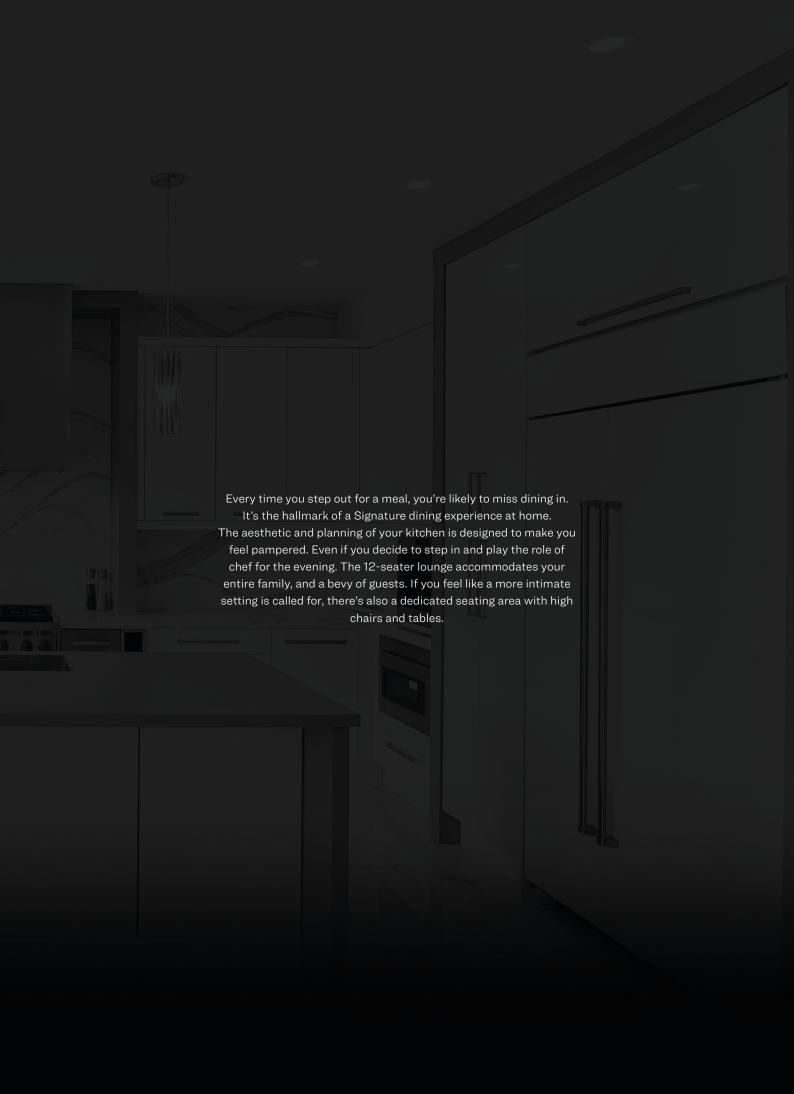














#### WHAT'S COOKING?

The option of knowing is up to you.

Clear height of 3m in the dining area and 2.5m in the kitchen.

Separate display and preparatory kitchen equipped with electrochronic smart glass for practicality and convenience.

Display kitchen equipped with state-of-the-art home appliances.



There's no reason why a spa has to be any further than a few steps from the bedroom. With indulgences that rival any full-scale spa.

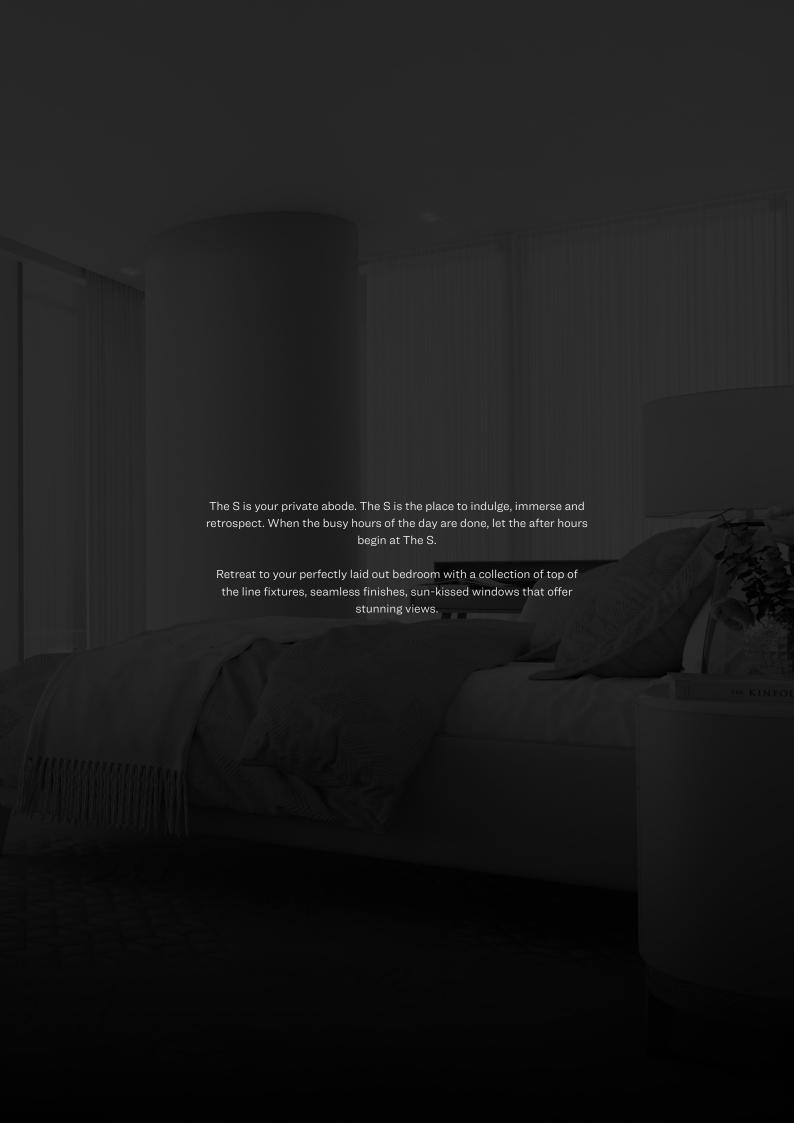
### YOU DESERVE TO BE PAMPERED


As you step in, the large glass windows make an impression, as they bestow commanding views of sea, and the Sheikh Zayed Road.

All the sanitaryware in your washroom comes from the best in the industry. All bath fittings come with brushed nickel finish and a supersized Magic Mirror TV facing the bathtub and shower enhances the beauty of your private spa-like washroom.












# BEDROOMS THAT ARE YOUR PRIVATE RETREAT.

Clear heights of 3m in the master bedroom and 2.8m in the other 3 bedrooms.

Furnished with high-quality glass wardrobes that are leatherette panelled.

 $Wooden \ shutters \ with \ sensor-operated \ lights.$ 

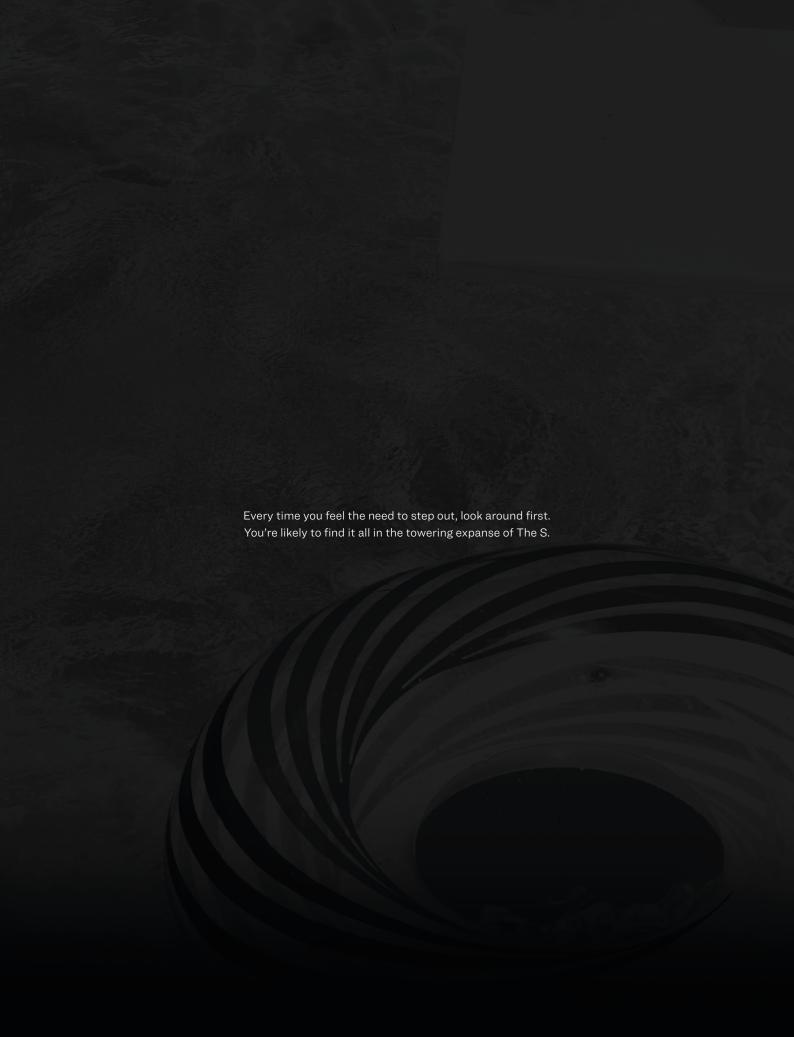
Master bedroom finished with luxurious chevron cut oak flooring in the dressing area.



## INIMITABLY S

Signature Amenities









# INDOOR AMENITIES

The S Café

Health spa with steam, sauna, jacuzzi

Library and lounge area

Gym

Children's day care centre






### **OUTDOOR AMENITIES**

Temperature controlled infinity-edge pool, with a sunken court between the kids pool and main pool

Outdoor Gym

Children's play area

Meditation Corner



# INIMITABLY S

Limited Time Offers.



# LAUNCHING SKY VILLAS


Limited Release of 21 Sky Villas from Level 21 to Level 41.

Each Sky Villa is priced at **AED 15.14 Million**.



# EMIRATI PAYMENT PLAN

Each Sky Villa comes with a Payment Plan that is tailor-made to meet your expectation\*.

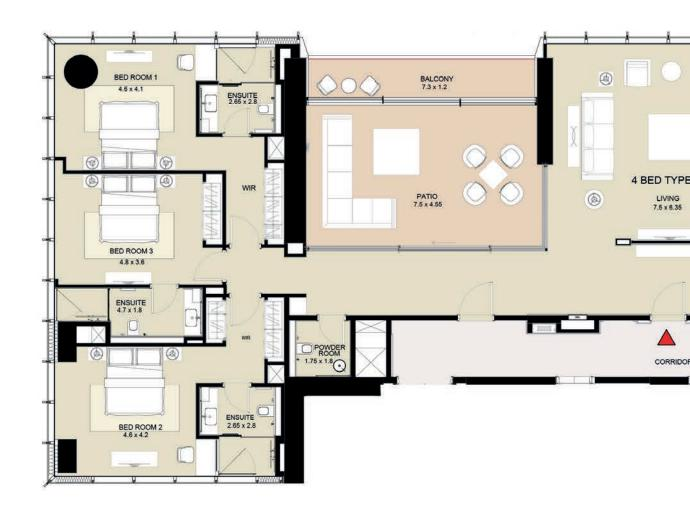


# INIMITABLY S

Floor Plan

### 4 BED UNIT PLAN

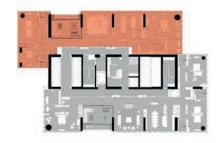
TYPE - A



### **SALEABLE AREA**

Suite Area - 4727.92 SQ. FT. Balcony - 96.27 SQ. FT. Store - 60.04 SQ. FT. Total Saleable Area - 4884.23 SQ. FT.

### SEA VIEW






SZR VIEW



### Total Number of Units - 21

Note: Levels 42 & 43 are with full floor apartment units.

Disclaimer: 1. All dimensions are in metric, measured to wall finishes. 2. All materials, dimensions & drawings are approximate. 3. Information is subject to change without notice, at developer's absolute discretion. 4. Actual area may vary from the stated area. 5. Drawing are not to scale. 6. All images used are for illustrative purpose only and do not represent the actual size, features, specifications, fittings and furnishings. 7. The developer reserves the right to make revisions/ alterations, at its absolute discretion, without any liability whatsoverer.



# "A SIGNATURE REVEALS, the best PART OF YOU."

